

Trajectories of trauma symptoms and resilience in deployed US military service members: prospective cohort study George A. Bonanno, Anthony D. Mancini, Jaime L. Horton, Teresa M. Powell, Cynthia A. LeardMann, Edward J. Boyko, Timothy S. Wells, Tomoko I. Hooper, Gary D. Gackstetter and Tyler C. Smith *BJP* 2012, 200:317-323.

Access the most recent version at DOI: 10.1192/bjp.bp.111.096552

Supplementar Materia	ySupplementary material can be found at: http://bjp.rcpsych.org/content/suppl/2012/02/14/bjp.bp.111.096552.DC1.html
References	This article cites 0 articles, 0 of which you can access for free at: http://bjp.rcpsych.org/content/200/4/317#BIBL
Reprints/ permissions	To obtain reprints or permission to reproduce material from this paper, please write to permissions@rcpsych.ac.uk
You can respond to this article at	http://bjp.rcpsych.org/cgi/eletter-submit/200/4/317
Downloaded from	http://bjp.rcpsych.org/ on April 2, 2012 Published by The Royal College of Psychiatrists

To subscribe to *The British Journal of Psychiatry* go to: http://bjp.rcpsych.org/site/subscriptions/

Trajectories of trauma symptoms and resilience in deployed US military service members: prospective cohort study

George A. Bonanno, Anthony D. Mancini, Jaime L. Horton, Teresa M. Powell, Cynthia A. LeardMann, Edward J. Boyko, Timothy S. Wells, Tomoko I. Hooper, Gary D. Gackstetter and Tyler C. Smith, for the Millennium Cohort Study Team

Background

Most previous attempts to determine the psychological cost of military deployment have been limited by reliance on convenience samples, lack of pre-deployment data or confidentiality and cross-sectional designs.

Aims

This study addressed these limitations using a populationbased, prospective cohort of US military personnel deployed in support of the operations in Iraq and Afghanistan.

Method

The sample consisted of US military service members in all branches including active duty, reserve and national guard who deployed once (n = 3393) or multiple times (n = 4394). Self-reported symptoms of post-traumatic stress were obtained prior to deployment and at two follow-ups spaced 3 years apart. Data were examined for longitudinal trajectories using latent growth mixture modelling.

Results

Each analysis revealed remarkably similar post-traumatic

stress trajectories across time. The most common pattern was low-stable post-traumatic stress or resilience (83.1% single deployers, 84.9% multiple deployers), moderateimproving (8.0%, 8.5%), then worsening-chronic posttraumatic stress (6.7%, 4.5%), high-stable (2.2% single deployers only) and high-improving (2.2% multiple deployers only). Covariates associated with each trajectory were identified.

Conclusions

The final models exhibited similar types of trajectories for single and multiple deployers; most notably, the stable trajectory of low post-traumatic stress pre- to postdeployment, or resilience, was exceptionally high. Several factors predicting trajectories were identified, which we hope will assist in future research aimed at decreasing the risk of post-traumatic stress disorder among deployers.

Declaration of interest None

The operations of the US military since 2001 have raised important concerns about the psychological costs of intense and repeated deployments.¹⁻³ Military personnel deployed for combat operations are frequently exposed to traumatic events and, predictably, those returning from the operations in Iraq and Afghanistan have evidenced increased rates of post-traumatic stress disorder (PTSD).^{1,2} Unfortunately, it is difficult to accurately assess the psychological cost of deployment in these samples.⁴ Although previous studies have made important advances in our understanding of deployment-related trauma reactions, with few exceptions^{5,6} little prospective research among population-based samples exists to explain how trauma symptoms vary across time. These earlier studies have typically relied on convenience samples, which potentially introduce sampling bias and limit generalisability; use of assessment data that may be vulnerable to reporting bias; and cross-sectional research designs that cannot distinguish trauma reactions from pre-existing symptoms.

The current investigation attempted to fill this knowledge gap by using data from a large population-based sample of military personnel, the Millennium Cohort Study, followed prospectively over nearly a decade.⁷ A previous study using data from this cohort identified new-onset PTSD symptoms in 7.6–8.7% of deployers who reported combat experiences, compared with 1.4–2.1% of deployers who did not report combat experience.² What is not yet known, however, is how post-traumatic stress varies from pre- to post-deployment, the extent that different trajectories of post-traumatic stress might capture that variation and the predictors that might best inform those trajectories. To address these questions, we examined pre-post trajectories of post-traumatic stress from participants who had deployed at least once in support of these operations.

To identify the trajectories, we employed latent growth mixture modelling (LGMM). Traditional statistical approaches used to examine mental health over time assume a single homogeneous distribution of change.⁸ Recent advances suggest that responses to potential trauma are heterogeneous and explained by a finite set of longitudinal trajectories,9 including chronically elevated post-traumatic stress following the event, continuous symptom elevations that preceded the event and elevated pre-deployment (baseline) symptoms followed by steady improvement. This previous research has also repeatedly demonstrated resilient outcomes characterised by a stable trajectory of healthy adjustment (for example little or no symptoms pre- to post-event).¹⁰ Latent growth mixture modelling is well-suited to capture these trajectories because it explicitly assumes outcome heterogeneity.¹¹ Of note, LGMM has been used effectively to identify prototypical trajectories following different types of potential trauma, including traumatic injury,¹² natural disaster,¹³ disease epidemic,¹⁴ bereavement¹⁵ and life-threatening medical procedures.¹⁶ A recent study mapped trajectories of PTSD symptoms prospectively in a sample of US soldiers deployed on a 6-month NATO-led peacekeeping mission.¹⁷ Four distinct trajectories were found in this sample, with 84% categorised in a resilient pattern of low-stable post-traumatic stress from preto post-deployment. Surprisingly absent was a chronic PTSD pattern, which was attributed in part to the fact that peacekeepers experience less exposure to war-related trauma than is normally the case for combat veterans.

Pre-deployment and follow-up data from the Millennium Cohort Study, the largest longitudinal military study, were used to investigate the trajectories of post-traumatic stress symptoms among service members prior to and after deployment.

Method

Population and data sources

The Millennium Cohort Study began collection of self-reported health data in 2001, just prior to the start of military operations in Iraq and Afghanistan. Invited participants to the first panel were randomly selected from US military personnel serving in October 2000, oversampling for women; those previously deployed to Bosnia, Kosovo or Southwest Asia; and reserve and national guard members. Participants are surveyed every 3 years throughout a 21-year planned follow-up period. Detailed descriptions of methodology for the Millennium Cohort Study are available elsewhere.^{7,18}

Of the 77 047 consenting participants who enrolled in the study's first panel (36% baseline response rate), 55 021 (71%) completed the first follow-up (2004–2006) and 54 790 (71%) completed the second follow-up questionnaire (2007–2008). The Defense Manpower Data Center supplied demographic and deployment-related data obtained from electronic personnel files.

This study examined the first panel of participants who completed all three questionnaires as two separate subpopulations: (a) those who had their first complete deployment in support of the operations in Iraq and Afghanistan between baseline and the first follow-up and did not deploy again before April 2009 (single deployers); and (b) those who had their first deployment in support of the operations in Iraq and Afghanistan between baseline and the first follow-up and deployed at least once more in support of the same operations thereafter (multiple deployers).

This research has been conducted in compliance with all applicable federal regulations governing the protection of human subjects in research (Protocol NHRC.2000.0007).

Primary outcome

Post-traumatic stress was assessed at all three time points using the PTSD Checklist – Civilian Version (PCL-C).¹⁹ The PCL-C is a 17-item self-reported measure of PTSD symptoms requiring participants to rate the severity of each symptom during the previous 30 days on a Likert scale. Post-traumatic stress scores were examined continuously, ranging from 17 to 85 points (higher scores indicating more symptoms or greater severity).

Covariates

The following covariates were assessed pre-deployment (baseline). Using the Short Form 36-Item Health Survey for Veterans (SF-36V), the Physical Component Summary (PCS) score was used as a continuous measure to assess physical health.²⁰ Higher scores reflected more favourable health status. History of life stress was assessed as a continuous measure by applying the points and scoring mechanisms of the Holmes and Rahe Social Readjustment Rating Scale.²¹ Each affirmative response to a stressful event, such as divorce, major financial problems and violent assault, was weighted²¹ and summed, so higher scores reflected higher stress levels. Two binary variables were used to assess alcohol consumption. Men who reported drinking more than 14 alcoholic drinks per week and women more than 7 drinks per week were

considered to be heavy drinkers. Men consuming 5 or more drinks per occasion or day and women who reported 4 or more were considered binge drinkers.²² Based on questions that assessed lifetime smoking habits, participants were classified as never smokers, past smokers or current smokers.²³

Combat experience was assessed as a score from 0 to 5 based on the number of affirmative responses to personal exposure in the 3 years before response to the follow-up questionnaire to: witnessing a person's death due to war, disaster or tragic event; instances of physical abuse (torture, beating, rape); dead and/or decomposing bodies; maimed soldiers or civilians; and prisoners of war or refugees.³ Injury status was derived from the Joint Theater Trauma Registry, a database established in 2002 and maintained by the US Army Institute of Surgical Research. It contains medical information on military personnel who have sustained either non-combat or combat-related injuries during deployment. For single deployers, participants were categorised as injured if an injury was recorded in the Joint Theater Trauma Registry between the baseline and first follow-up. All other participants were categorised as injured if an injury was recorded between their baseline and second follow-up questionnaire.

Statistical analyses

Separate LGMM for single and multiple deployers, using the Mplus statistical modelling programme, was conducted.¹¹ Latent growth mixture modelling began with a single-class growth model and then added classes to examine improvements in model fit.^{24,25} The final model solution was determined by a combination of fit statistics, conceptual rationale and interpretability.^{11,24,25}

We examined each data-set separately in three steps. First, we identified a single-class growth model without covariates. Second, we compared one- to five-class unconditional LGM models (no covariates) by assessing relative fit with conventional indices (Table 1), which penalise more complex models when they fail to provide a better fit to the data. $^{24-26}$ To ensure that the restricted populations, which excluded participants with missing data, were representative of the larger, unrestricted populations, we compared the unconditional models of the restricted populations with the unrestricted populations. Third, consistent with recommendations for correct model specification, the LGMM was extended to include predictors of class membership in a conditional model. This step is increasingly recommended,²⁴ since the absence of significant relationships between theoretically relevant covariates and class membership can indicate an incorrect local solution. As recommended,¹¹ we examined covariates based on their conceptual relevance and performance in preliminary univariate testing. Finally, multinomial logistic regression analyses were nested within the LGMM to examine predictors of class membership.

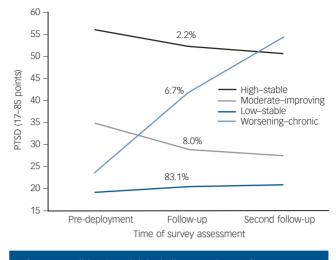
Results

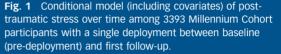
Of the 77 047 participants, 46 438 completed both follow-up questionnaires. Among those participants, 7272 had missing outcome information and 2946 had incomplete covariate data and hence were excluded, leaving 36 220 participants. Of these eligible participants, there were 7787 participants who had their first complete deployment between their baseline and first follow-up questionnaire. For 3393 of these participants, this was their only deployment until April 2009 (i.e. single deployers). The remaining 4394 participants deployed one or more times thereafter (i.e. multiple deployers).


Characteristics of single deployers, multiple deployers, and all other panel one members are presented in online Table DS1. Notably, single and multiple deployers were proportionately more likely to be male, active duty, air force members, deploy longer, experience more combat, screen positive for binge drinking, and have lower stress compared with the other panel one participants (P < 0.05).

The examination of the unconditional models for the unrestricted (including those with missing outcome or covariate data) and restricted (no missing data) populations indicated no significant difference in the resulting trajectory solutions. Fit statistics for one- to five-class unconditional models (no covariates) showed relative improvements in fit going from two to five classes (Table 1). However, especially with large sample sizes that can accommodate more fine-grained distinctions among classes, fit statistics may suggest theoretically unsound class solutions. The four-class model for single deployers produced a viable, theoretically defensible solution. The five-class model was unparsimonious and unviable because it split one class into two parallel classes, creating a very small class (1.6%), and failed to converge when covariates were included in the model. Accordingly, we chose the four-class solution as optimal. Nested analyses of the four-class single-deployer solution indicated improved fit when the intercept variance was unconstrained (random effect) and when the following covariates were included: age, marital status, education level, service branch, pay grade, PCS, combat experience, smoking status, heavy drinking and binge drinking. Figure 1 shows that the majority of single deployers were assigned to a class with consistently low symptoms (low-stable, 83.1%). Other classes were characterised by low pre-deployment symptoms with elevated and worsening post-traumatic stress after deployment (worsening-chronic, 6.7%), moderate predeployment post-traumatic stress that decreased steadily after deployment (moderate-improving, 8.0%), and elevated posttraumatic stress at all measurement points (high-stable, 2.2%). Slope estimates were significantly non-zero for the worseningchronic post-traumatic stress (28.27, standard error (s.e.) = 2.05, P < 0.001) and moderate-improving (-8.86, s.e. = 1.24, P < 0.001). The slope for the low–stable group was small, but also significant due to the group's large size and small standard error (1.64, s.e. = 0.14, P < 0.001). The slope for the high-stable group was non-significant (-5.07, s.e. = 5.50, P = 0.36).

Among single deployers, those with worsening-chronic, highstable or moderate-improving post-traumatic stress had a lower PCS score, indicating worse physical health than the low-stable group (Table 2). Interestingly, heavy drinkers had three times greater odds of experiencing high-stable than low-stable post-traumatic stress, but also threefold odds of moderate-improving posttraumatic stress symptoms. The worsening-chronic and highstable groups had more combat experiences than the low-stable







group. The worsening-chronic group was more likely to be in the army and have a high-school education or less than the low-stable group.

Similarly to the single deployers, the four-class unconditional model for multiple deployers produced a viable and parsimonious solution, whereas the five-class model again created a very small class (1.3%) and again failed to converge when covariates were included. Thus the four-class solution was selected as optimal. Nested analyses of the four-class solution for multiple deployers indicated improved fit when both the intercept and slope variance were unconstrained and when the following covariates were included: age, education level, service branch, pay grade, combat experience, current smoking and heavy drinking. Figure 2 shows that the majority of multiple deployers were again assigned to a low-stable class (84.9%). Other classes included worsening-chronic (4.5%), moderate-improving (8.5%) and high-improving (2.2%) trajectories. Slope estimates were significantly non-zero for the worsening-chronic post-traumatic stress (31.35, s.e. = 1.78, P < 0.001) and high-improving (-15.32, s.e. = 2.94, P < 0.001) classes. The slopes were relatively small but also significant for the low-stable (1.29, s.e. = 0.10, P < 0.001) moderate–improving (-4.84,s.e. = 0.84,and *P*<0.001) classes.

Table 1 Fit indices for one- to five-class uncond	itional growth n	nixture models for	r single and multi	ple deployers	
Fit indices	1 class	2 classes	3 classes	4 classes	5 classes
Single deployers ($n = 3393$)					
Akaike information criterion	71 637.96	69 472.81	68 532.31	67784.48	66735.33
Bayesian information criterion	71 693.12	69 546.36	68 611.99	67 882.55	66 864.05
Sample size-adjusted Bayesian information criterion	71664.52	69 508.23	68 570.69	67 831.71	66797.32
Entropy		0.98	0.98	0.97	0.97
Lo-Mendell-Rubin likelihood ratio test, P		< 0.001	< 0.05	0.29	< 0.05
Bootstrap likelihood ratio test, P		< 0.001	< 0.001	< 0.001	< 0.001
Multiple deployers ($n = 4394$)					
Akaike information criterion	89371.29	86 409.24	84755.68	83 830.92	83038.46
Bayesian information criterion	89 428.78	86 485.90	84851.51	83945.90	83 172.61
Sample size-adjusted Bayesian information criterion	89 400.18	86 447.77	84 803.85	83 888.74	83 105.88
Entropy		0.98	0.98	0.97	0.97
Lo-Mendell-Rubin likelihood ratio test, P		< 0.001	< 0.01	0.10	0.74
Bootstrap likelihood ratio test, P		< 0.001	< 0.001	< 0.001	< 0.001

	Single deployers, OR (95% CI) ($n = 3393$)			Multiple deployers, OR (95% CI) $(n = 4394)$		
Classes	Worsening-chronic	High–stable	Moderate- improving	Worsening-chronic	High-improving	Moderate– improving
Physical component summary ^b	0.95 (0.93–0.97)	0.91 (0.89 - 0.94)	0.96 (0.94–0.98)			
Education High school or less More than high school	Reference 0.67 (0.45–0.99) ^c	Reference 0.55 (0.29–1.02)	Reference 0.71 (0.52–0.97)	Reference 0.66 (0.40 –1.08)	Reference 0.70 (0.36–1.34)	Reference 0.55 (0.41–0.74
Combat experience ^b	1.44 (1.31–1.59)	1.25 (1.02–1.52)	1.06 (0.97–1.17)	1.71 (1.53–1.91)	1.24 (1.05–1.46)	1.09 (1.01–1.18
Service branch Navy/coast guard, marine corps, air force Army	Reference 2.57 (1.65–3.99)	Reference 0.96 (0.46–2.03)	Reference 0.92 (0.66–1.29)	Reference 1.78 (1.17–2.69)	Reference 0.98 (0.55–1.76)	Reference 1.08 (0.82–1.43)
Pay grade Enlisted Officer	Reference 0.44 (0.26–0.73)	Reference 0.61 (0.25–1.51)	Reference 0.42 (0.26–0.70)	Reference 0.38 (0.22–0.67)	Reference 0.43 (0.18–1.00)	Reference 0.51 (0.35–0.76
Heavy drinking No Yes	Reference 1.65 (0.98–2.78)	Reference 3.14 (1.57–6.28)	Reference 3.08 (2.08–4.58)	Reference 1.64 (0.98–2.74)	Reference 1.83 (0.96–3.48)	Reference 2.03 (1.41–2.94
Binge drinking No Yes	Reference 1.12 (0.77–1.63)	Reference 0.89 (0.40–1.96)	Reference 1.25 (0.89–1.74)			
Smoking status Current smoker Never smoker Past smoker	Reference 0.66 (0.42–1.05) 0.51 (0.30–0.87)	Reference 0.43 (0.21–0.85) 0.58 (0.30–1.10)	Reference 0.77 (0.53–1.14) 0.76 (0.50–1.15)			
Current smoker No Yes				Reference 1.08 (0.69–1.68)	Reference 1.97 (1.22–3.17)	Reference 1.71 (1.30–2.26
Age ^b	1.03 (1.00–1.05)	1.01 (0.97–1.06)	0.98 (0.96–1.01)	1.00 (0.97–1.03)	0.95 (0.91–0.98)	1.00 (0.98–1.01)
Marital status Divorced Never married Married	Reference 1.89 (0.79–4.51) 1.59 (0.71–3.55)	Reference 1.92 (0.56–6.57) 1.17 (0.40–3.41)	Reference 1.05 (0.57–1.91) 0.73 (0.42–1.27)			

c. Bolding indicates significance based on a P < 0.05 criterion in adjusted analyses.

Multiple deployers in the moderate-improving and worsening-chronic groups were more likely to be enlisted service members and to report greater combat experience compared with low-stable participants (Table 2). Participants in the moderateimproving class were more likely to have a high-school education or less, report current smoking and screen positive for heavy drinking when compared with the low-stable group. Worsening-chronic post-traumatic stress participants had greater odds of being in the army compared with the low-stable group.

Discussion

Main findings

Our trajectory analyses of the Millennium Cohort data addressed many of the key methodological limitations of previous studies on deployed military personnel and revealed several noteworthy findings. First, across both the single- and multiple-deployer samples, the proportion exhibiting a stable trajectory of low post-traumatic stress pre- to post-deployment, or resilience, was exceptionally prevalent (83.1% and 84.9% respectively). High proportions of resilience have been reported across a range of trauma and disaster studies.^{9,10,14} The fact that the proportions were even higher in the current investigation was not altogether surprising. The exemplary resilience in these studies might be expected, given the level of preparedness and training common to US military personnel. Prior experience and training have generally been associated with favourable outcomes in

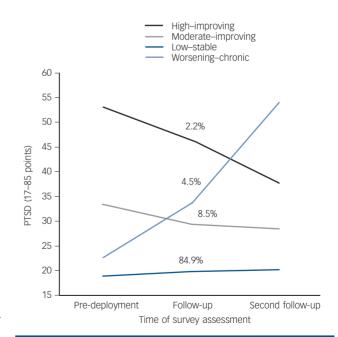


Fig. 2 Conditional model (including covariates) of posttraumatic stress over time among 4394 Millennium Cohort participants with multiple deployments.

Post-traumatic stress disorder (PTSD) assessed using the PTSD Checklist – Civilian Version.

populations at risk for trauma exposure,²⁷ presumably because they increase perceptions of control and self-efficacy, help shape constructive appraisals and facilitate regulation of physiological and emotional reactions.²⁸ Similar levels of resilience were reported in the prospective study of United Nations peacekeepers.¹⁷

Extending previous population-based military studies, the proportion exhibiting worsening-chronic post-traumatic stress was relatively modest (6.7% of single deployers and 4.5% of multiple deployers). Several factors highlighted in recent reviews^{29,30} help explain these findings. First, many studies have assessed symptoms based on a screening tool using four items and in proximity to deployment, whereas these analyses are based on a 17-item assessment with an average of 2.7 years between questionnaire responses. Second, the Millennium Cohort is a population-based sample including all service branches as well as reserve and national guard. Studies of Department of Veterans Affairs populations that report higher levels of PTSD only account for a minority of veterans who self-select to receive treatment. In addition, elevated levels of PTSD symptoms have been associated with seeking medical compensation, whereas the endorsement of PTSD symptoms in the Millennium Cohort questionnaire was confidential and not tied to either monetary compensation or treatment.^{2,31} Finally, many studies^{1,32,33} have used retrospective methods to assess the proportion of PTSD symptoms, which may create artificial associations between PTSD and deployment due to either recall or selection bias. The prospective design of this study assessed PTSD symptoms at time points before and after deployment.

The final models exhibited the same number and similar types of trajectories for single and multiple deployers. The most elevated post-traumatic stress scores pre-deployment represented only 2.2% of the study population in both single and multiple deployers. However, post-traumatic stress scores in multiple deployers showed greater improvement over time compared with single deployers. In addition, fewer service members experienced elevated post-traumatic stress, in general, among the multiple deployers. These findings may indicate that at least some service members who deploy multiple times may be able to participate in repeated deployments because they are healthier or perhaps they view themselves as physically and mentally fit for deployment.

Another interesting finding was that small but meaningful numbers of service members who experienced moderate or elevated pre-deployment post-traumatic stress showed some improvement in post-traumatic stress over time. This improvement pattern had been observed previously in the United Nations peacekeeper study,¹⁷ as well as in prospective bereavement studies involving end-of-life caregivers.^{10,34} It is important to note, however, that in our study these participants, particularly the high–improving group, were not entirely free of post-traumatic stress at follow-up.

Given that the vast majority of our study population exhibited a resilient pattern of low–stable post-traumatic stress scores, we were especially interested in predictors of this group. Compared with those experiencing low–stable post-traumatic stress, single deployers with all other stress patterns reported worse physical health and, with the exception of the moderate–improving class, experienced more combat. The latter is not surprising because combat experience has consistently been demonstrated as one of the strongest predictors of PTSD following deployment.^{1,2,32,35,36}

Among single deployers, the worsening-chronic post-traumatic stress class with elevated post-traumatic stress post-deployment was also more likely to be enlisted and in the army compared with the low-stable class. This is not unexpected since ground infantry, largely composed of army-enlisted personnel, would be most likely to experience combat. Among single deployers, service members exhibiting worsening-chronic post-traumatic stress were also more likely to be high-school or less educated, which is consistent with lower pay grade. Predictably, the worsening-chronic group also experienced the greatest level of combat.

The most prominent predictors of membership in the classes showing improvement in both single and multiple deployers included reporting heavy drinking and enlisted status at baseline compared with the low-stable groups. In multiple deployers, current smoking predicted membership in the improving symptoms class, and in both single and multiple deployers, the improving symptoms classes had significantly lower education than the low-stable groups. Although still reporting posttraumatic stress symptoms, it is possible that these improving groups were using alcohol or smoking as maladaptive coping mechanisms. Individuals reporting a pattern of pre-deployment heavy drinking may be more likely to use alcohol to self-medicate for post-traumatic stress symptoms. A recent study among adolescents exposed to traumatic events suggested that posttraumatic stress symptoms are associated with coping-related drinking motives.³⁷ Additional factors that might foster improvements in post-traumatic stress over time are unit cohesion and social support. Supportive resources may mitigate the chronic effects of combat-related trauma, particularly among enlisted service members, because they provide opportunities to participate in community-based, healthcare provider or military command-directed reintegration programmes.

Membership in the high-stable (single deployers) and highimproving (multiple deployers) classes was predicted by similar variables, such as being a current smoker. In addition, both reported more combat experience than their moderate-improving and low-stable post-traumatic stress counterparts. Interestingly, heavy drinking was not a predictor of worsening post-traumatic stress after deployment but rather associated with moderate and elevated pre-deployment post-traumatic stress.

Strengths and limitations

Using Millennium Cohort data for this study had advantages. It provided a prospective assessment for both exposures and outcomes of interest, with an average of 2.7 years between assessments; it included members from all services and personnel from the national guard and reserves; sample sizes were sufficiently large to obtain statistically meaningful results; and the data allowed for adjustment of potential confounders that are otherwise difficult to obtain from sources other than self-report.

There were also a number of potential limitations to the study. As there was variability in the time from post-traumatic stress assessments to when participants started and ended deployment(s), sensitivity analyses were performed to test the possible effects of time from baseline (pre-deployment) to first deployment and time from last deployment to second follow-up on the trajectory assignments in both the single- and multipledeployer populations. When entered separately into the final models as continuous variables, these variables did not increase fit for either the single- or multiple-deployer populations. We concluded, therefore, that the variability in time did not influence the trajectory solutions of the models.

In evaluating the data, we note that although the initial response rate to invitation in the Millennium Cohort Study was 36%, multiple studies of possible reporting and selection biases in baseline cohort data suggest reliable reporting, minimal response bias and a representative sample of military personnel, including deployers.^{2,3,7,38–44} Several participants had missing data; however, trajectory solutions with and without missing data did not differ. It is possible that the use of self-reported symptom

data to identify individuals with chronic post-traumatic stress might be less precise than medical diagnosis; however, previous studies using questionnaire instruments for PTSD have shown good agreement with medical diagnosis.⁴⁰ Moreover, in some cases military personnel avoid seeking healthcare for mental disorders, which would likely lead to underreporting of post-traumatic stress using medical diagnoses.³²

Another potential limitation was that because we measured adjustment solely in terms of post-traumatic stress, it is possible that our analyses failed to capture other forms of dysfunction. Also, in some cases, LGMM analyses may identify non-normality rather than true mixture distributions. We consider this possibility unlikely given the large representative sample, the high degree of accuracy in classifying participants into trajectories and the coherent pattern of covariate prediction for each of the trajectory patterns.²⁴

Implications

These data offer the first prospective view of post-traumatic stress in a large military population, with measurement of posttraumatic stress prior to deployment, and indicate that the vast majority of service members remained without significant posttraumatic stress symptoms prior to and following deployments. The next highest proportion of participants showed an improving trend despite having one or more deployments. Only a small minority of the participants exhibited persistent or worsening symptoms. The most prominent predictors of these groups with worsening or persistently high levels of post-traumatic stress are, for the most part, difficult to change (for example enlisted army service members who experience combat). Some programmes have been created and implemented to develop psychological resiliency (such as battlemind training) among these high-risk groups, however, perhaps more is needed in terms of preventive interventions for PTSD in these specific groups of deployers. Smoking, a modifiable behaviour, also predicted membership in many of the groups with moderate or high levels of post-traumatic stress. This finding further stresses the importance of programmes aimed at smoking cessation and the prevention of its initiation or resumption among military personnel, particularly those who experience higher levels of PTSD. We cannot easily revisit previous conflicts to measure their psychological cost. However, the current findings provide a rare glimpse at the natural history of post-traumatic stress symptoms in relation to recent military deployments and thus may also help illuminate the mental health burden of both past and future conflicts.

Funding

The Millennium Cohort Study is funded through the Military Operational Medicine Research Program of the US Army Medical Research and Materiel Command, Fort Detrick, Maryland. This represents report 11-08, supported by the Department of Defense, under work unit no. 60002. The funding organisation had no role in the design and conduct of the study; collection, analysis, or preparation of data; or preparation, review or approval of the manuscript. The views expressed in this article are those of the authors and do not reflect the official policy or position of the Department of the Navy, Department of the Army, Department of the Air Force, Department of Defense, Department of Veterans Affairs or the US government. Resources from the VA Puget Sound Health Care System supported E.J.B.'s involvement in this research.

Acknowledgements

We thank Scott L. Seggerman from the Management Information Division, Defense Manpower Data Center, Seaside, California. We also thank Michelle LeWark from the Naval Health Research Center. We thank the professionals from the US Army Medical Research and Materiel Command, especially those from the Military Operational Medicine Research Program, Fort Detrick, Maryland. We appreciate the support of the Henry M. Jackson Foundation for the Advancement of Military Medicine, Rockville, Maryland. We are indebted to all the members of the Millennium Cohort for their participation in this important project. In addition to the authors, the Millennium Cohort Study Team includes Melissa Bagnell, Gina Creaven, James Davies, Nisara Granado, Dennis Hernando, Isabel Jacobson, Kelly Jones, Travis Leleu, Gordon Lynch, Jamie McGrew, Hope McMaster, Amanda Pietrucha, Amber Seelig, Beverly Sheppard, Besa Smith, Katherine Snell, Steven Speigle, Kari Sausedo, Martin White, James Whitmer, and Charlene Wong, from the Deployment Health Research Department, Naval Health Research Center, San Diego, California.

 George A. Bonanno, PhD, Department of Counseling and Clinical Psychology Teachers College, Columbia University, New York; Anthony D. Mancini, PhD, Department of Psychology, Pace University, Pleasantville, New York; Jaime L.
Horton, Teresa M. Powell, MS, Cynthia A. LeardMann, MPH, Department of Deployment Health Research, Naval Health Research Center, San Diego, California; Edward J. Boyko, MD, MPH, Seattle Epidemiologic Research and Information Center, Veterans Affairs Medical Center, Puget Sound, Seattle, Washington; Timothy S.
Wells, DVM, MPH, PhD, Department of Deployment Health Research, Naval Health Research Center, San Diego, California; Tomoko I. Hooper, MD, MPH, Department of Preventive Medicine and Biometrics, Uniformed Services University of the Health Sciences, Bethesda, Maryland; Gary D. Gackstetter, DVM, MPH, PhD, Department of Preventive Medicine and Biometrics, Uniformed Services University of the Health Sciences, Bethesda, Maryland and Analytic Services, Inc. (ANSER), Arlington, Virginia; Tyler C. Smith, MS, PhD, Department of Deployment Health Research, Naval Health

Correspondence: George A. Bonanno, Department of Counseling and Clinical Psychology Teachers College, Columbia University, 525 West 120th Street, Box 218, New York, NY 10027, USA. Email: gab38@columbia.edu

First received 17 Jun 2011, final revision 5 Oct 2011, accepted 30 Nov 2011

References

- 1 Hoge CW, Auchterlonie JL, Milliken CS. Mental health problems, use of mental health services, and attrition from military service after returning from deployment to Iraq or Afghanistan. JAMA 2006; 295: 1023–32.
- 2 Smith TC, Ryan MA, Wingard DL, Slymen DJ, Sallis JF, Kritz-Silverstein D, et al. New onset and persistent symptoms of post-traumatic stress disorder self reported after deployment and combat exposures: prospective population based US military cohort study. *BMJ* 2008; **336**: 366–71.
- 3 Smith TC, Wingard DL, Ryan MAK, Kritz-Silverstein D, Slymen DJ, Sallis JF, et al. Prior assault and posttraumatic stress disorder after combat deployment. *Epidemiology* 2008; 19: 505–12.
- 4 Litz BT, Schlenger WE. Posttraumatic stress disorder in service members and new veterans of the Iraq and Afghanistan wars: a bibliography and critique. *PTSD Res Q* 2009; 20: 1–7.
- 5 Engelhard IM, van den Hout MA, Weerts J, Hox JJ, van Doornen LJP. A prospective study of the relation between posttraumatic stress and physical health symptoms. Int J Clin Health Psychol 2009; 9: 365–72.
- 6 Rona RJ, Hooper R, Jones M, Iversen AC, Hull L, Murphy D, et al. The contribution of prior psychological symptoms and combat exposure to post Iraq deployment mental health in the UK military. J Trauma Stress 2009; 22: 11–9.
- 7 Ryan MA, Smith TC, Smith B, Amoroso P, Boyko EJ, Gray GC, et al. Millennium Cohort: enrollment begins a 21-year contribution to understanding the impact of military service. J Clin Epidemiol 2007; 60: 181–91.
- 8 Duncan TE, Duncan SC, Strycker LA. An Introduction to Latent Variable Growth Curve Modeling. Lawrence Erlbaum Associates, 2004.
- 9 Bonanno GA. Loss, trauma, and human resilience: have we underestimated the human capacity to thrive after extremely aversive events? *Am Psychol* 2004; 59: 20–8.
- 10 Bonanno GA, Wortman CB, Lehman DR, Tweed RG, Haring M, Sonnega J, et al. Resilience to loss and chronic grief: a prospective study from preloss to 18-months postloss. J Pers Soc Psychol 2002; 83: 1150–64.
- 11 Muthen B. Latent variable analysis: growth mixture modeling and related techniques for longitudinal data. In *Handbook of Quantitative Methodology for the Social Sciences* (ed. D Kaplan): 345–68. Sage Publications, 2004.
- 12 DeRoon-Cassini TA, Mancini AD, Rusch MD, Bonanno GA. Psychopathology and resilience following traumatic injury: a latent growth mixture model analysis. *Rehabil Psychol* 2010; 55: 1–11.
- 13 Norris FH, Tracy M, Galea S. Looking for resilience: understanding the longitudinal trajectories of responses to stress. Soc Sci Med 2009; 68: 2190–8.
- 14 Bonanno GA, Ho SM, Chan JC, Kwong RS, Cheung CK, Wong CP, et al. Psychological resilience and dysfunction among hospitalized survivors of the SARS epidemic in Hong Kong: a latent class approach. *Health Psychol* 2008; 27: 659–67.
- 15 Mancini AD, Bonanno GA, Clark A. Stepping off the hedonic treadmill: individual differences in response to major life events. *J Individ Dif* 2011; 32: 1144–582.

- 16 Lam WWT, Bonanno GA, Mancini AD, Ho S, Chan M, Hung WK, et al. Trajectories of psychological distress among Chinese women diagnosed with breast cancer. *Psychooncology* 2010; 19: 1044–51.
- 17 Dickstein BD, Suvak M, Litz BT, Adler AB. Heterogeneity in the course of posttraumatic stress disorder: trajectories of symptomatology. J Trauma Stress 2010; 23: 331–9.
- 18 Gray GC, Chesbrough KB, Ryan MA, Amoroso P, Boyko EJ, Gackstetter GD, et al. The Millennium Cohort Study: a 21-year prospective cohort study of 140,000 military personnel. *Mil Med* 2002; 167: 483–8.
- 19 Weathers FW, Huska JA, Keane TM. *The PTSD Checklist Civilian Version*. National Center for PTSD, Boston VA Medical Center, 1991.
- 20 Ware JE, Sherbourne CD. The MOS 36-item short-form health survey (SF-36). 1. Conceptual framework and item selection. *Med Care* 1992; 30: 473–83.
- 21 Holmes TH, Rahe RH. The social readjustment ratings scale. J Psychosom Res 1967; 11: 213–8.
- 22 Jacobson IG, Ryan MAK, Hooper TI, Smith TC, Amoroso PJ, Boyko EJ, et al. Alcohol use and alcohol-related problems before and after military combat deployment. JAMA 2008; 300: 663–75.
- 23 Smith B, Ryan MAK, Wingard DL, Patterson TL, Slymen DJ, Macera CA, et al. Cigarette smoking and military deployment a prospective evaluation. *Am J Prev Med* 2008; 35: 539–46.
- 24 Muthén B. Statistical and substantive checking in growth mixture modeling: comment on Bauer and Curran (2003). Psychol Methods 2003; 8: 369–77.
- 25 Nylund KL, Asparouhov T, Muthen BO. Deciding on the number of classes in latent class analysis and growth mixture modeling: a Monte Carlo simulation study. *Struct Equ Modeling* 2007; 14: 535–69.
- 26 Lo YT, Mendell NR, Rubin DB. Testing the number of components in a normal mixture. *Biometrika* 2001; 88: 767–78.
- 27 Dougall AL, Herberman HB, Delahanty DL, Inslicht SS, Baum A. Similarity of prior trauma exposure as a determinant of chronic stress responding to an airline disaster. J Consult Clin Psychol 2000; 68: 290–5.
- 28 Whealin JM, Ruzek JI, Southwick S. Cognitive-behavioral theory and preparation for professionals at risk for trauma exposure. *Trauma Violence Abuse* 2008; 9: 100–13.
- 29 Richardson LK, Frueh BC, Acierno R. Prevalence estimates of combat-related post-traumatic stress disorder: critical review. *Aust N Z J Psychiatry* 2010; 44: 4–19.
- 30 Sundin J, Fear NT, Iversen A, Rona RJ, Wessely S. PTSD after deployment to Iraq: conflicting rates, conflicting claims. *Psychol Med* 2010; 40: 367–82.
- 31 Frueh BC, Elhai JD, Grubaugh AL, Monnier J, Kashdan TB, Sauvageot JA, et al. Documented combat exposure of US veterans seeking treatment for combatrelated post-traumatic stress disorder. *Br J Psychiatry* 2005; 186: 467–72.

- **32** Hoge CW, Castro CA, Messer SC, McGurk D, Cotting DI, Koffman RL. Combat duty in Iraq and Afghanistan, mental health problems, and barriers to care. *N Engl J Med* 2004; **351**: 13–22.
- 33 Kang HK, Hyams KC. Mental health care needs among recent war veterans. *N Engl J Med* 2005; 352: 1289.
- 34 Schulz R, Mendelsohn AB, Haley WE, Mahoney D, Allen RS, Zhang S, et al. End-of-life care and the effects of bereavement on family caregivers of persons with dementia. N Engl J Med 2003; 349: 1936–42.
- 35 Brewin CR, Andrews B, Valentine JD. Meta-analysis of risk factors for posttraumatic stress disorder in trauma-exposed adults. J Consult Clin Psychol 2000; 68: 748–66.
- **36** Foy DW, Sipprelle RC, Rueger DB, Carroll EM. Etiology of posttraumatic stress disorder in Vietnam veterans: analysis of premilitary, military, and combat exposure influences. *J Consult Clin Psychol* 1984; **52**: 79–87.
- 37 Dixon LJ, Leen-Feldner EW, Ham LS, Feldner MT, Lewis SF. Alcohol use motives among traumatic event-exposed, treatment-seeking adolescents: associations with posttraumatic stress. Addict Behav 2009; 34: 1065–8.
- 38 LeardMann CA, Smith B, Smith TC, Wells TS, Ryan MA. Smallpox vaccination: comparison of self-reported and electronic vaccine records in the Millennium Cohort Study. *Hum Vaccin* 2007; 3: 245–51.
- 39 Riddle JR, Smith TC, Smith B, Corbeil TE, Engel CC, Wells TS, et al. Millennium Cohort: the 2001-2003 baseline prevalence of mental disorders in the U.S. military. J Clin Epidemiol 2007; 60: 192–201.
- **40** Smith TC, Smith B, Jacobson IG, Corbeil TE, Ryan MAK, Team MCS. Reliability of standard health assessment instruments in a large, population-based cohort study. *Ann Epidemiol* 2007; **17**: 525–32.
- 41 Smith B, Smith TC, Gray GC, Ryan MAK. When epidemiology meets the internet: web-based surveys in the Millennium Cohort Study. Am J Epidemiol 2007; 166: 1345–54.
- 42 Smith B, Leard CA, Smith TC, Reed RJ, Ryan MA. Anthrax vaccination in the Millennium Cohort: validation and measures of health. *Am J Prev Med* 2007; 32: 347–53.
- 43 Wells TS, Jacobson IG, Smith TC, Spooner CN, Smith B, Reed RJ, et al. Prior health care utilization as a potential determinant of enrollment in a 21-year prospective study, the Millennium Cohort Study. *Eur J Epidemiol* 2008; 23: 79–87.
- 44 Wells TS, LeardMann CA, Smith TC, Smith B, Jacobson IG, Reed RJ, et al. Self-reported adverse health events following smallpox vaccination in a large prospective study of US military service members. *Hum Vaccin* 2008; 4: 127–33.



Data supplement

	Single deployers ^d	Multiple deployers	
re-deployment characteristics	Panel 1 ^{b,c} (<i>n</i> = 28 433)	(<i>n</i> = 3393)	(<i>n</i> = 4394)
		, ,	, - , , , , , , , , , , , , , , , , , ,
ender, n (%)			
Male Female	20765 (73.0) 7668 (27.0)	2696 (79.5) 697 (20.5)	3759 (85.6) 635 (14.4)
ge, years: ^e Mean (s.d.)	36.6 (8.9)	34.9 (8.5)	33.7 (7.8)
ducation, n (%)			
High school or less	11 561 (40.7)	1435 (42.3)	1731 (39.4)
More than high school	16 872 (59.3)	1958 (57.7)	2663 (60.6)
thnicity, <i>n</i> (%)			0474 (70.0)
White, non-Hispanic	20765 (73.0)	2473 (72.9)	3171 (72.2)
Black, non-Hispanic	3045 (10.7)	312 (9.2)	375 (8.5)
Other	4623 (16.3)	608 (17.9)	848 (19.3)
1arital status, n (%)			
Never married	6902 (24.3)	911 (26.9)	1155 (26.3) 2045 (47.5)
Married Divorced, separated or widowed	19 464 (68.5) 2067 (7.3)	2258 (66.6) 224 (6.6)	2965 (67.5)
	2007 (7.3)	∠∠4 (0.0)	274 (6.2)
ervice component, n (%)	10 004 (AE E)	1247 (10 2)	1(11 (7/ 7)
Reserve/national guard	12 924 (45.5) 15 509 (54.6)	1367 (40.3)	1614 (36.7) 2780 (63.3)
Active duty	15 207 (34.6)	2026 (59.7)	2780 (63.3)
ervice branch	12,202, (17, 2)		1070 (40 ()
Army	13 293 (46.8)	1543 (45.5)	1873 (42.6)
Navy/coast guard	5645 (19.9)	507 (14.9)	494 (11.2)
Marines corps Air force	1090 (3.8) 8405 (29.6)	156 (4.6) 1187 (35.0)	234 (5.3) 1793 (40.8)
	04UJ (Z7.0)	1107 (33.0)	1773 (40.8)
ay grade, n (%) Enlisted	19 902 (70.0)	2E02 (72 0)	2027 (70.1)
Officer	8531 (30.0)	2503 (73.8) 890 (26.2)	3036 (69.1) 1358 (30.9)
	0001 (00.0)	070 (20.2)	1000 (00.7)
compation, n (%)	E702 (20 A)	70E (20 9)	10/0 (00 7)
Combat specialist Healthcare	5793 (20.4)	705 (20.8)	1260 (28.7)
Functional support/service and supply	3510 (12.3) 8169 (28.7)	295 (8.7) 913 (26.9)	287 (6.5) 915 (20.8)
Other occupations	10961 (38.6)	1480 (43.6)	1932 (44.0)
umulative days of deployment, ^{e,f} mean (s.d.)	30.8 (106.2)	1480 (43.6)	366.3 (230.9)
ombat experiences, ^{f.g} mean (s.d.)			
	0.4 (0.9)	1.3 (1.6)	1.7 (1.8)
njured during deployment, ^f n (%)	20 410 (400 0)		1054 (00 A)
No	28 419 (100.0)	3374 (99.4)	4354 (99.4)
Yes	14 (0.1)	19 (0.6)	40 (0.6)
moking status, n (%)		4070 (50 3)	0/07/// 0
Never smoker	16760 (59.0)	1972 (58.1)	2687 (61.2)
Past smoker	7356 (25.9)	856 (25.2)	1003 (22.8)
Current smoker	4317 (15.2)	565 (16.7)	704 (16.0)
inge drinker, n (%)			
No	16 085 (56.6)	1653 (48.7)	1993 (45.4)
Yes	12 348 (43.4)	1740 (51.3)	2401 (54.6)
eavy drinker, n (%)	24 20E (02 E)	2000 (01 2)	1010 (02.2)
No	26 305 (92.5)	3099 (91.3)	4049 (92.2) 345 (7.9)
Yes	2128 (7.5)	294 (8.7)	
fe stressors, ^{e,h} mean (s.d.)	110.1 (82.9)	103.1 (78.0)	96.0 (74.8)
hysical component summary, ^{e,i} mean (s.d.)	53.4 (7.5)	54.2 (6.7)	54.7 (6.3)
Some numbers may not add up to 100% due to rounding. Panel 1 refers to all remaining Panel 1 participants with complete All individual characteristics were significant ($P < 0.05$) except for e All individual characteristics were significant ($P < 0.05$) except for b Variable assessed as a continuous variable in this study. Assessed for the first time on the first follow-up questionnaire (200	ducation. inge drinking.	or multiple deployers.	